CUMBERLAND DISTRICT:

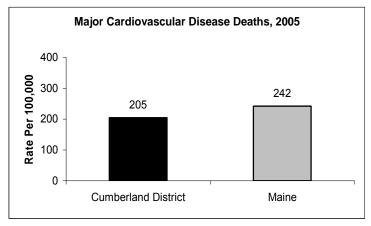
Chronic Diseases

Cardiovascular Disease

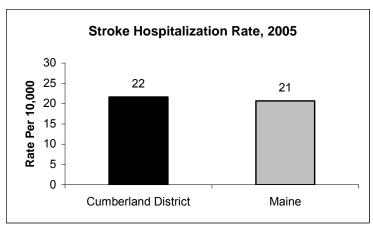
Cardiovascular disease refers to a group of diseases and conditions affecting the heart and blood vessels, and is the leading killer of adults in Maine. Heart disease, stroke and hypertension, among other conditions, also create a vast burden of illness and need for health care in Maine.

Cardiovascular disease is not an inevitable consequence of life. Many cardiovascular diseases can be prevented or modified through basic healthy lifestyle choices. Screening and early identification of disease and those at risk of disease, and monitoring of blood pressure and cholesterol, changes in health care delivery, and policies and environments that support healthy choices can make a difference.

The Maine CDC's Cardiovascular Health Program and links to many partners can be found at www.maine.gov/dhhs/boh/hmp/mcvhp/.



Source: 2005 Maine Office of Data, Research and Vital Statistics; Ageadjusted to 2000 U.S. Standard Population



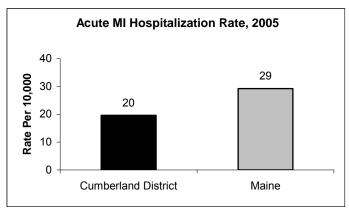
Source: 2005 Maine Hospital Discharge Datasets; Age-adjusted to 2000 U.S. Standard Population

MAINE CDC - December 2007

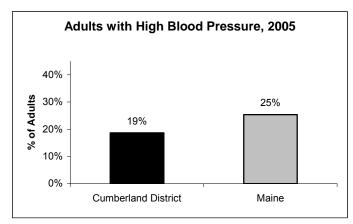
	Cumberland District Number	Cumberland District Rate or Percent (± Margin of Error)	Maine State Rate or Percent (± Margin of Error)
Major CVD Deaths ¹	672	204.6 (± 15.5) (per 100,000)	242.0 (±7.6) (per 100,000)
Stroke Hospitalizations ²	684	21.7 (±1.6) (per 10,000)	20.7 (±0.7) (per 10,000)
Acute Myocardial Infarction Hospitalizations ²	624	19.6 (± 1.5) (per 10,000)	29.2 (±0.8) (per 10,000)
High Blood Pressure Among Adults ³	N/A	18.7% (± 3.1)	25.4% (±1.6)
High Cholesterol Among Adults ³	N/A	29.3% (± 4.1)	36.4% (±2.0)

- Source: 2005 Maine Office of Data, Research and Vital Statistics; Age-adjusted to 2000 U.S. standard population Source: 2005 Maine Hospital Discharge Datasets; Age-adjusted to 2000 U.S. standard population Source: 2005 BRFSS: Ever told by a doctor
- 1) 2) 3)

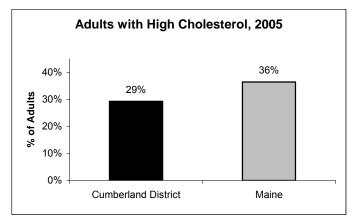
MAINE CDC - December 2007



Source: 2005 Maine Hospital Discharge Datasets; Age-adjusted to 2000 U.S. standard population



Source: 2005 BRFSS



Source: 2005 BRFSS